

Summary Statistics Class of 2020

This report presents a brief summary of the demographic and academic characteristics of the Class of 2020, who graduated on May 24.

Graduates: 418 Degrees: 431

BA: 407 (97% of graduates) BS: 24 (6% of graduates) (Dual: 13 (3% of graduates))

Total Honors: 80 (19%) Highest Honors: 8 High Honors: 64 Honors: 8

Double Major: 151 (36%)

Graduates with Minors: 225 (54%)

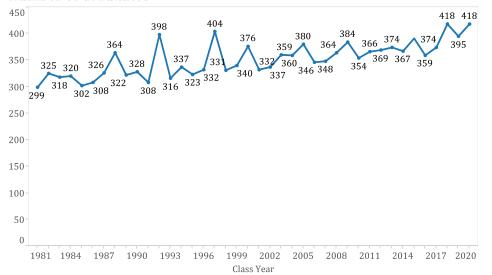
Study Abroad: 174 (42%)

2020 Graduates by Gender & Race/Ethnicity

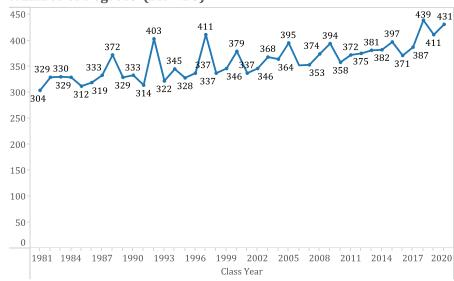
see additional race/ethnicity information on page 3.

	202 0 F) M	Total
American Indian or Alaska Native	1		1
Asian	27	38	65
Black or African American	20	15	35
Hispanics of any race	37	16	53
Nonresident aliens	25	20	45
Race and/or ethnicity unknown	8	10	18
Two or more races	15	9	24
White	87	90	177
Total	220	198	418

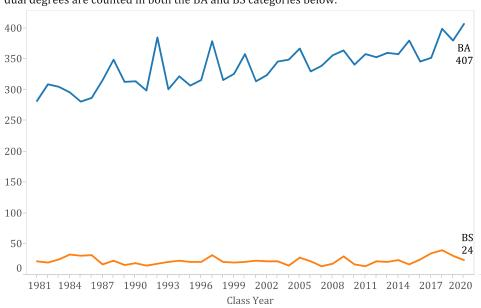
Number of Graduates

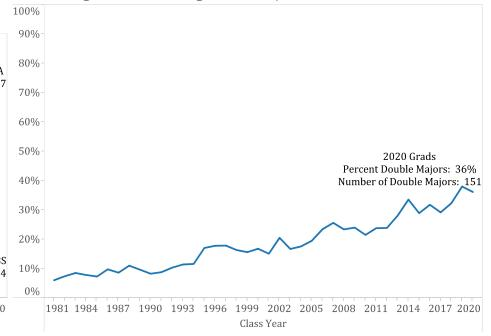


Number of Degrees (BA + BS)

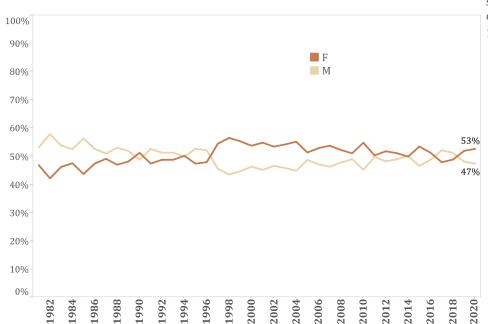


Number of BA and BS Degrees: A total of 24 BS and 407 BA degrees were awarded Percent of graduates earning double majors in 2020. There were 13 graduates who earned both a BA and a BS; graduates with these dual degrees are counted in both the BA and BS categories below.

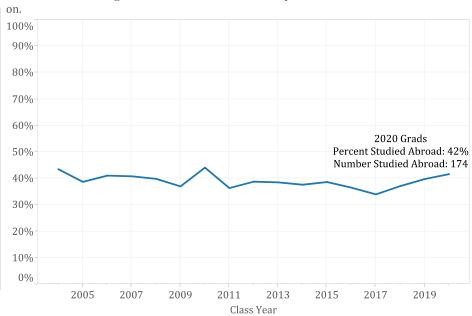


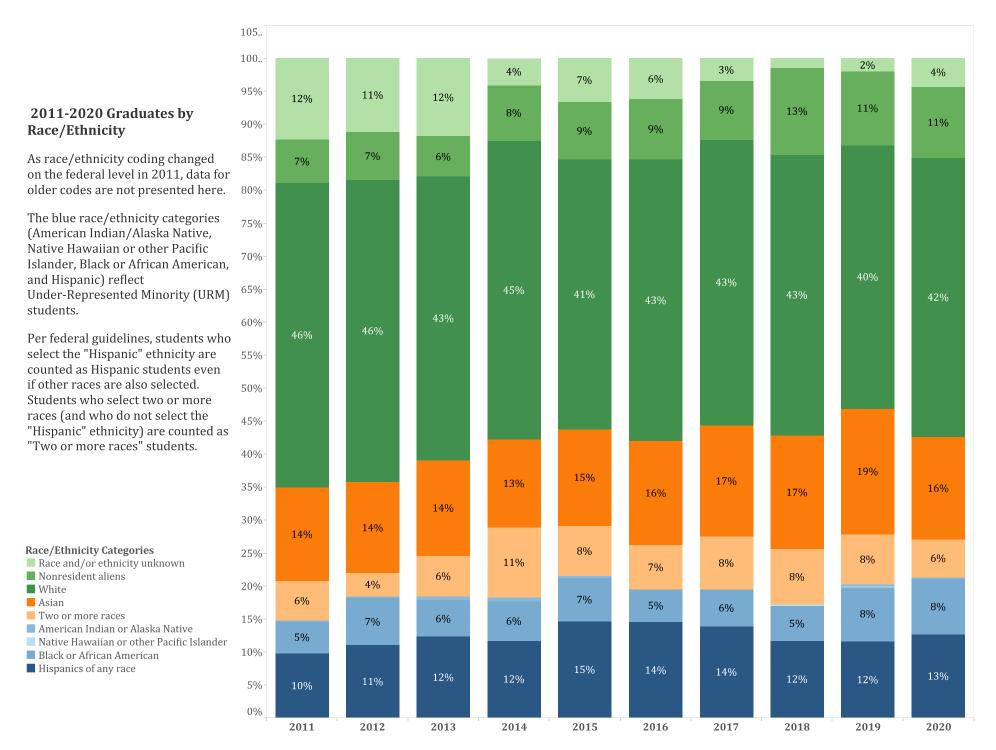


Percent of Graduates by Gender

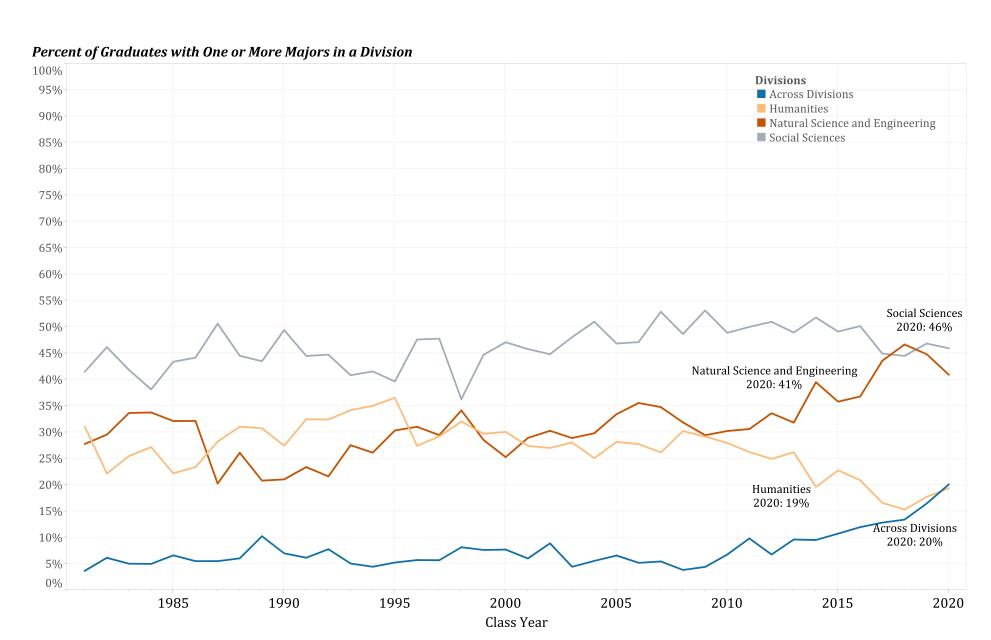


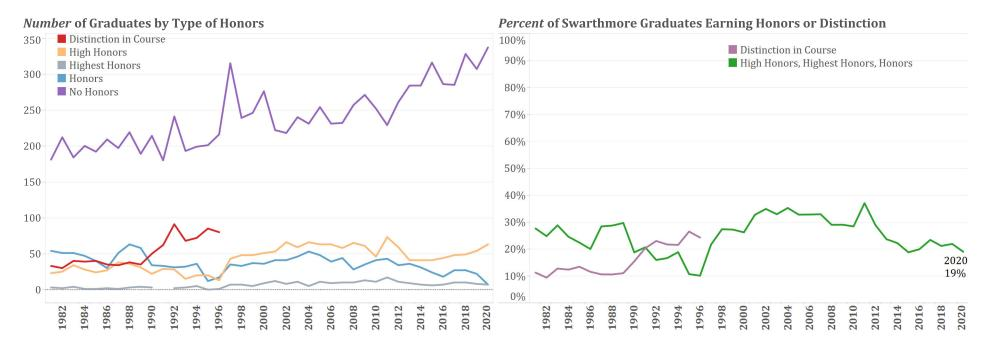
Percent of Graduates Studying Abroad: Graduates are counted here if they studied abroad through Swarthmore for a semester or year. Data is available from 2004



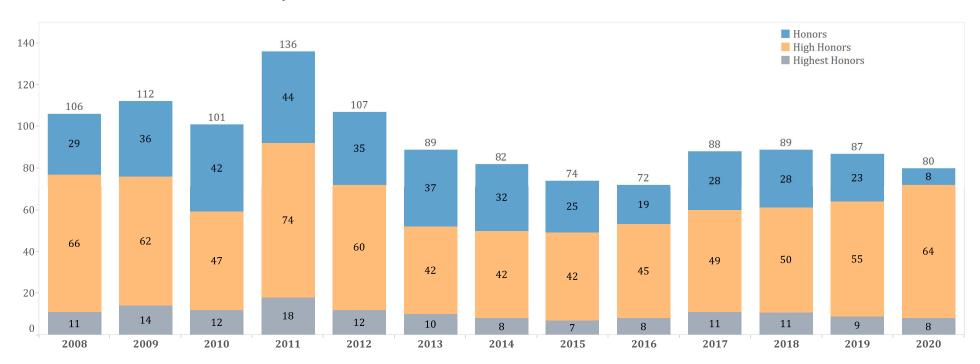


The following presents the percentage of graduates who have one or more majors in a division. **Graduates who have majors in two divisions are counted in each division, so percents total to more than 100%.** Graduates who have two majors in one division are counted once in that division.





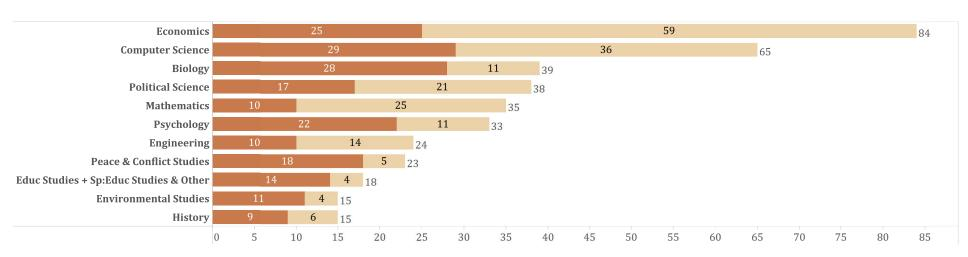
Number of Swarthmore Honors Graduates by Level of Honors



Top 10 Majors for the Class of 2020: Number of 2020 MAJORS by Gender

In the event of a tie, more than 10 majors may be displayed

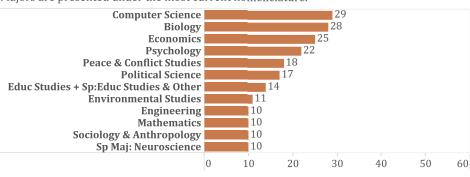
Students with double majors are counted in both majors. Majors are presented under the most current nomenclature.



Top 10 Majors for the Class of 2020: <u>Female</u>

In the event of a tie, more than 10 majors may be displayed

Students with double majors are counted in both majors. Majors are presented under the most current nomenclature.

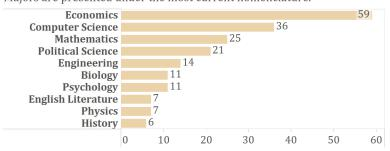


Top 10 Majors for the Class of 2020: Male

In the event of a tie, more than 10 majors may be displayed

Students with double majors are counted in both majors.

Majors are presented under the most current nomenclature.



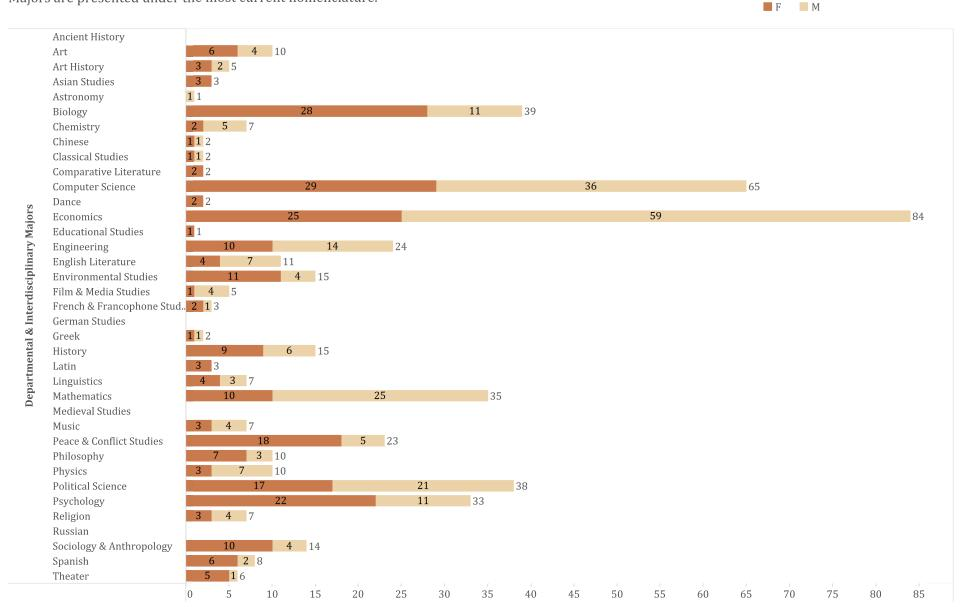
M

F

Number of 2020 MAJORS by Gender

Departmental & Interdisciplinary Majors (See next table for Special Majors)

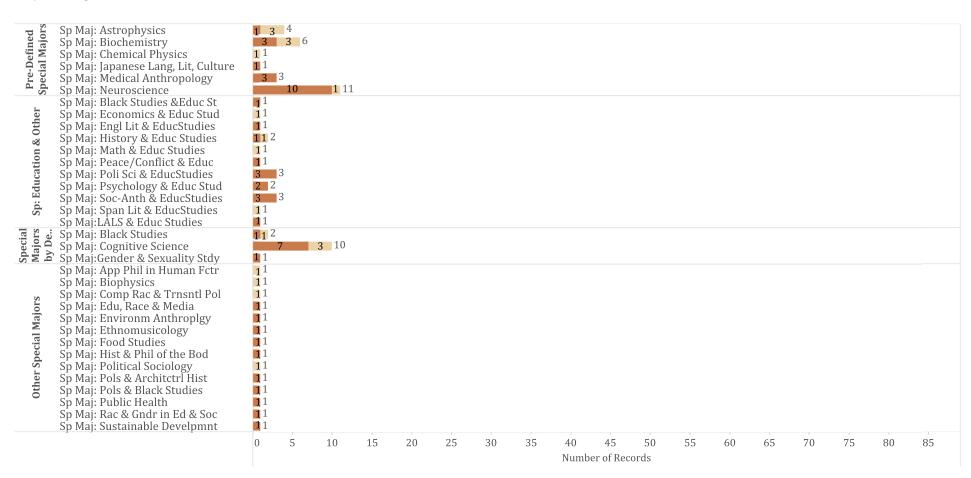
Students with double majors are counted in both majors and a grand total is therefore not listed. Majors are presented under the most current nomenclature.



Number of 2020 MAJORS by Gender

Special Majors

Students with double majors are counted in both majors and a grand total is therefore not listed. Majors are presented under the most current nomenclature.



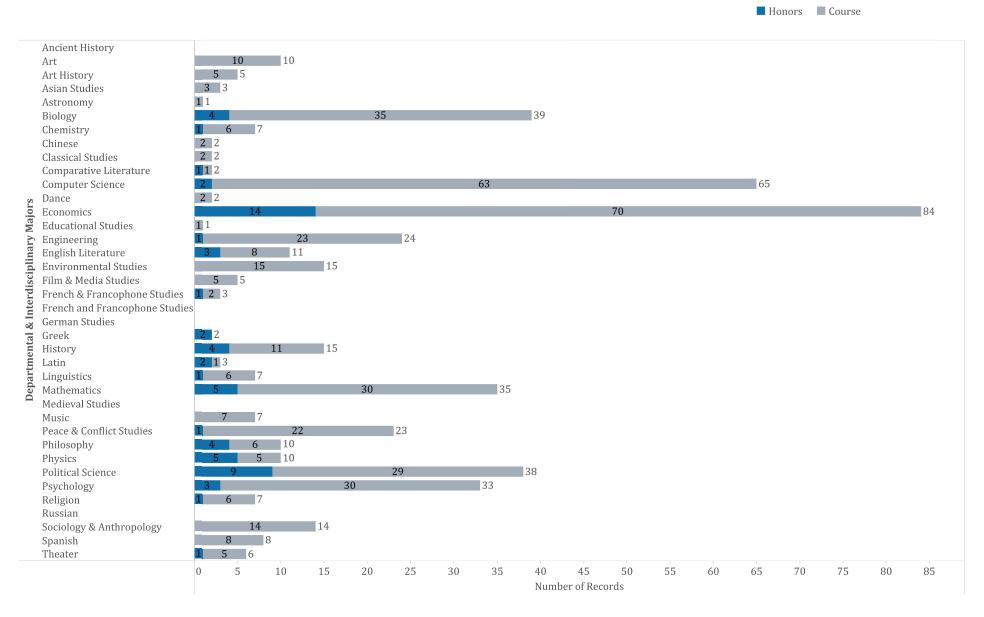
M

F

Number of 2020 MAJORS by Honors/Course

Departmental & Interdisciplinary Majors (See next table for Special Majors)

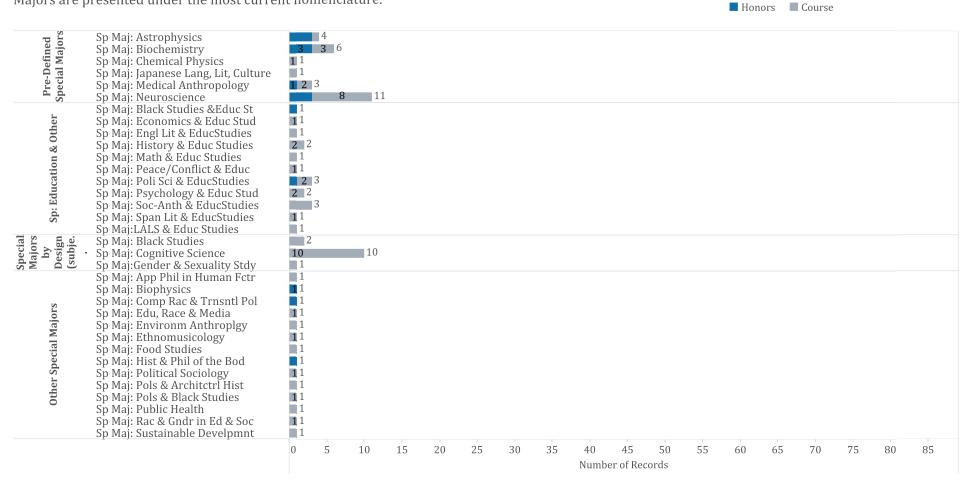
Students with double majors are counted in both majors and a grand total is therefore not listed. Majors are presented under the most current nomenclature.



Number of 2020 MAJORS by Honors/Course

Special Majors

Students with double majors are counted in both majors and a grand total is therefore not listed. Majors are presented under the most current nomenclature.



2020 Minors with one or more graduates by Honors and Course

225 Graduates earned one or more minors.

*Course minors are not offered in Art, Comparative Literature, Economics, Political Science, and Sociology & Anthropology.

	_		
	Course	Honors	Total
Arabic Lang, Ltir & Culture	1		1
Arabic Studies	8		8
Art History	2	4	6
Asian Studies	2		2
Astronomy	3		3
Biology	11	1	12
Black Studies	6		6
Chemistry	4	2	6
Chinese	3	1	4
Classical Studies	1	1	2
Cognitive Science	4	2	6
Computer Science	7	5	12
Dance	2		2
Economics		5	5
Educational Studies	8		8
Engineering	2	1	3
English Literature	9	4	13
Environmental Studies	4		4
Film & Media Studies	4	2	6
French & Francophone Stu	2	1	3
Gender & Sexuality Studies	3		3
German Studies	2		2
Global Studies	1		1
Greek	2	1	3
History	7	3	10
Interpretation Theory	1	1	2
Japanese	2	1	3
Latin		1	1
Latin American & Latino St	9		9
Linguistics	7	1	8
Mathematics	10	9	19
Music	3		3
Peace & Conflict Studies	17	1	18
Philosophy	7	1	8
Physics	1	2	3
Political Science		8	8
Psychology	20	1	21
Religion	7	1	8
Russian	2		2
Sociology & Anthropology		1	1
Spanish	8	5	13
Statistics	8		8
Theater	3	1	4
Total Minors Earned	203	67	270